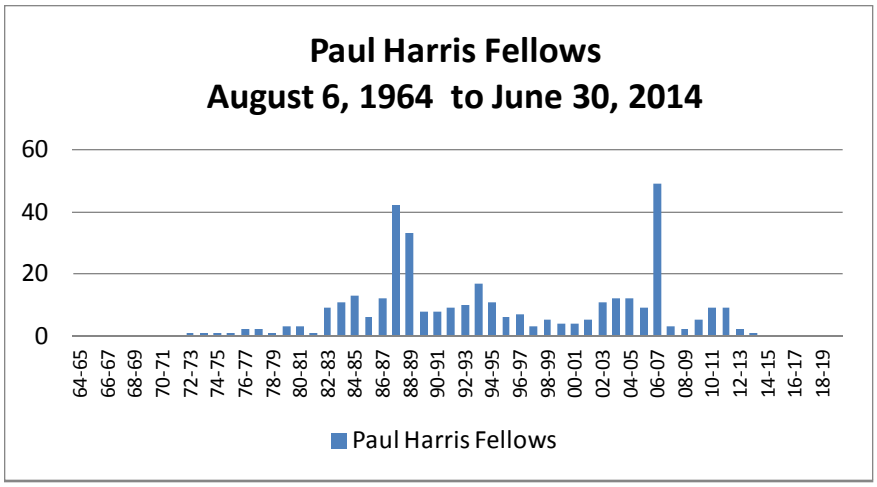
Paul Harris Fellows
August 6, 1964 to June 30, 2014
60
40
20
0
64-65
66-67
68-69
70-71
72-73
74-75
76-77
78-79
80-81
82-83
84-85
86-87
88-89
90-91
92-93
94-95
96-97
98-99
00-01
02-03
04-05
06-07
08-09
10-11
12-13
14-15
16-17
18-19
Paul Harris Fellows

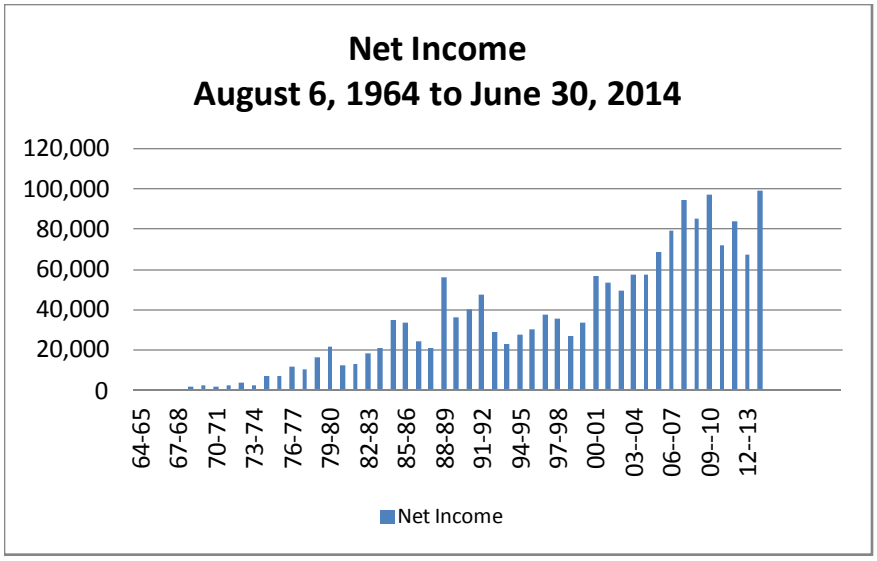
Net Income
August 6, 1964 to June 30, 2014
120,000
100,000
80,000
60,000
40,000
20,000
0
64-65
67-68
70-71
73-74
76-77
79-80
82-83
85-86
88-89
91-92
94-95
97-98
00-01
03--04
06--07
09--10
12--13
Net Income

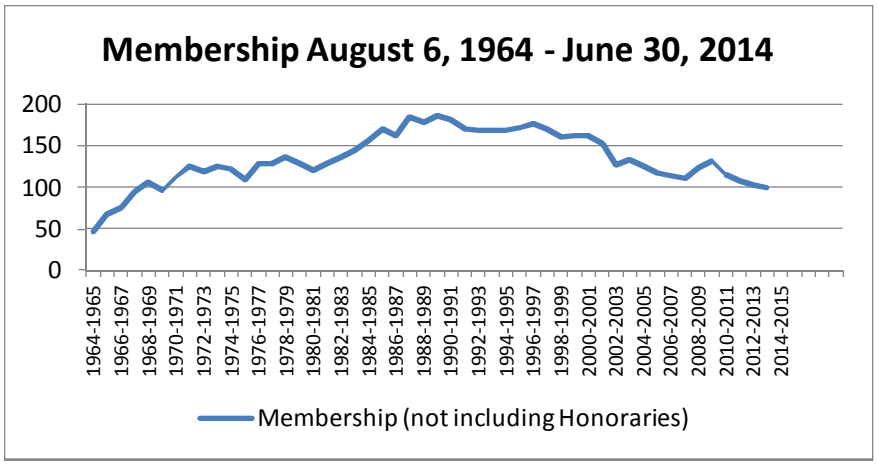
Membership August 6, 1964 - June 30, 2014
200
150
100
50
0
1964-1965
1966-1967
1968-1969
1970-1971
1972-1973
1974-1975
1976-1977
1978-1979
1980-1981
1982-1983
1984-1985
1986-1987
1988-1989
1990-1991
1992-1993
1994-1995
1996-1997
1998-1999
2000-2001
2002-2003
2004-2005
2006-2007
2008-2009
2010-2011
2012-2013
2014-2015
Membership (not including Honoraries)